

# THE REAL PROPERTY SHOWEL SHOWELL SHOWEL SHOWEL SHOWEL SHOWEL SHOWEL SHOWEL SHOWEL SHOWEL SHOWELL SHOWEL SHOWELS SHOWEL SHOWEL SHOWEL SHOWEL SHOWEL SHOWEL SHOWEL SHOWEL SHOWELS SHOWEL SHOWEL SHOWEL SHOWEL SHOWEL SHOWEL SHOWEL SHOWEL SHOWELS SHOWEL SHOWEL SHOWEL SHOWEL SHOWEL SHOWEL SHOWEL SHOWEL SHOWELS SHOWEL SHOWEL SHOWEL SHOWEL SHOWEL SHOWEL SHOWEL SHOWEL SHOWEL **DLLA138P2246 Injector Nozzle Technical File** THERE, THERE, SHELL, SERRE, MINE, SHELL, SHELL,







# DLLA138P2246 Injector Nozzle Technical File

# Content

<b>1</b> . D	LLA	138P22	46 Inject	tor Nozzl	e Introdi	uction				٠٠٠ المُعْلِينِ المُعْلِينِ المُعْلِينِ المُعْلِينِ المُعْلِينِ المُعْلِينِ المُعْلِينِ المُعْلِينِ المُعْلِينِ			3
500	1.1.	DLLA1	38P224	6 Injecto	r Nozzle	's Basic I	nformati	on	.50.		Jan .	30,000	3
	1 2	DIIA1	200224	( la:aata	. Nala/	- C	\ \ / .: <del> </del> + -	Da N	مرم ما ممتر				2
45	1.3.	DLLA1	38P224	6 Injecto	r Nozzle'	s Applica	tion Info	rmation	for Inject	ors			3
200	1.4.	DLLA13	38P224 <i>6</i>	5 Injector	Nozzle's	Specific	ations ar	id Dimen	sions Pa	rameters			3
												وييسسيكم	
, al 15													
541	1.7.	DLLA13	38P224 <i>6</i>	injector	Nozzle's	Packing	List	211	211	541	3/1	3011	4
				-		_						(III)	
أكبابي													
2. D													
النابي	22	DLLA1	38P224	6 Injecto	r Nozzle	Inspectio	nna ann	1000	1000	1000	435		6
34.1													
	2.3.	DLI.A1	38P224	6 Injecto	r Nozzle'	s Installa	tion	1	j	i	j	Ö .a	6
40	25	DLLA1	38P224	6 Injecto	r Nozzle	Testing A	fter Mai	ntenance	-34 <sub>0300</sub> -	-St. 100	5000	(1	5 7
												tion	
												i	
$\sim h^{(j)}$	2.7. 2.8	DI I A 1	38P224	6 Injecto	r Nozzle	Technica	al Sunno	rt ∩htair	ning Meth	nods	537.5	\$1 <sup>6</sup> ,500	o
3 D	2.0. ΙΙΔ	138D22	46 Inject	tor Nozzl	a's Durch	hac asc	Delivery	t-Obtail	illig ivieti	1005			و
J. D	2 1	DI I A1	20D224	6 Injecto	r Nozzlo	c Durcha	co Davim	ont Mot	hods	i est	Ö we	ी <sub>अर्थ</sub> ी	J
SAS	2.1.	DII A1	20D224	6 Injecto	r Nozzle	s Fui ciia c Main S	aloc Mar	ent ivieti kot	iious	Bill Bill Control		38,000	و
-	J.Z.		20D224	6 Injecto	r Nozzla	s Maili S	ation Po	uiromo	ntc				و
	3.3. 2 1	DIIA1	200224	6 Injecto	r Nozzle	s Deciai d	ation ket	quii eiiie	1165	Ö Lei	i Lac	C	9
$SH^{b,N}$	3.4. 2 E	DIIA1	200224	6 Injecto	r Nozzle	s Silippii s Load Ti	ig vvays	910	SU	832,000	521,200	98 <sup>9</sup>	o
	3.3. 2.6	DIIAI	200224	6 Injecto	r Nozzie	s Leau II	aa Timo i	or Dogti	nation O	ut of Chi			و
												as	
	3./.	DLLAI	38PZZ40	6 injecto	r Nozzie	s Packing	3				<u>a</u> ,500		10
4. DI	LA ا	L38PZZ4	46 inject	or Nozzie	e's Storag	ge Standa	ara					537	11
5.C0	mpa - 1	ny intori	mation	(		· · · · · · · · · · · · · · · · · · ·			d	المراجعينان المراجعين المراجعين	d	Citi	ب 12 12
Ship	5.1. <sub>1</sub>	Compa	ny introd	auction								20000	12
									•••••	•••••	•••••	56.1	12
6. C	opyr	ignt Stat	tement	(		6	S	4	4	ri	A	,	13
2000		3/200	25,000	200	27,000	\$1 <sup>80</sup>	STEER	Starre.	25,000	20,000	24 C	200	250
				_							_		
-spill	artin.	SPANNET	SPERM	SPANNE	SHAPPENT SHAPPENT	SHOTHER	SPECTAL T	SPRIME	i Shimi	T. SHUDAT	T SPECTOR	SPEEDEN	e
200		370	400	September 1	Sp.	2000	2000	-24,000	200	25,000	350	3/200	$\phi k^{0}$
-SN <sup>A</sup> N	griff.	SHARRE	SALANT.	SHEET	SPREENING	SHARRAN	SHERRY	SPLINE!	i Shijisii	SHATTA		es establish	es .
29,000	-	31,000	3000	81000	2000	2000	2000	200	2000	200	-201,000	3800	3/8
										_	_	_	
SN 4.55	Service.	SANDAL.	SAN MARK	SHERRY	SHERRY	SHAMA	SILISISI	1 51 <sup>0,000</sup> 51	T SHAPPET	T. SHAME		SIN SINGS	gri
Bulleton.	-	Shipper.	8000	800m	200	200	2000	435,000	Balan	800,000	80000	3000	900
								_		ari			
SH <sup>AA</sup>	gert in	SPASING T	SHARASEL	SHALING C	Shipping.	SHEATHER.	SIA MAN	SIPLIFE.	SHAME	SHAME.	i. Shake	SHEDEL.	CA Land
SHippy,	-	2000	\$15°	200	2000	dillan.	2000	Street,	Share	Star	\$25°	5000	540
			17000							d			

Mob/Whatsapp: +86 13410541523 Tel: +8675523215133 Email: ruby@shumatt.com

© 2022 Shenzhen Shumatt Technology Co., Ltd



## DLLA138P2246 Injector Nozzle Technical File

#### 1. DLLA138P2246 Injector Nozzle Introduction

#### 1.1. DLLA138P2246 Injector Nozzle's Basic Information

Title	Common Rail Injector Nozzle DLLA138P2246 China made new	Brand
SKU1	G1L1LA138P2246	China made neutral
SKU2	G1HX16A138P2246	Shumatt
SKU3	G1X9LA138P2246	XINGMA

#### 1.2. DLLA138P2246 Injector Nozzle's Common Written Part Number

Injector Nozzle Order Number	Injector Nozzle Engraved Number
0433172246	DLLA138P2246

#### 1.3. DLLA138P2246 Injector Nozzle's Application Information for Injectors

#### (1) DLLA138P2246 Injector Nozzle's Application for Injectors Part Number

Injector Part Number	Injector Series	System Pressure	Re-manufactured Part Number	System Pressure
0 445 110 421	CRI2-14	1400	0 986 435 163	1600
0 445 110 422	CRI2-14	1400	0 986 435 163	1600
0 445 110 422	CRI2-14	1400	THE THE THE	777m 777m

#### (2) DLLA138P2246 Injector Nozzle's Car Model Matching Information

Inj	ector Part Number		Car Num	nber			OE Nu	mber		0E 1	Number		
S1/44	0 445 110 421	5%	dia.	50,000	- 5	40-4	321	537	9	Marie .	977	27,000	
	0 445 110 422			VECO			9730	1878					

#### (3) DLLA138P2246 Injector Nozzle Part Number Common Writing

0433171945, DLLA138P2246, 0 433 171 945, DLLA 138 P 1533, 0433 171 945, DLLA138 P 1533, 0433171 945, DLLA138P 1533, 0 433 171945, DLLA138 P1533, 0 433171945, DLLA 138P1533, 0 433171 945,DLLA 138P 1533

#### 1.4. DLLA138P2246 Injector Nozzle's Specifications and Dimensions Parameters

Injector Nozzle Size: 6 cm\*1.5cm \*1.5 cm

Injector Nozzle Barrel Dimensions: 7 cm \*2 cm \*2 cm

Single Injector Nozzle Weight: 0.03kg

Injector Nozzle 10 PCS Per Box: 10 cm \*8 cm \*4cm Injector Nozzle Weight 10 PCS Per Box: 0.3kg

Injector Nozzle Quality: China Made New Injector Nozzle

Injector Nozzle MOQ: 10 PCS

#### 1.5. DLLA138P2246 Injector Nozzle Quality Control

#### (1) Injector Nozzle Testing

All parts of the injector nozzle are subjected to precision testing, high temperature testing, low temperature testing, withstand pressure testing, leakage testing, durability testing, and various working

Mob/Whatsapp: +86 13410541523 Tel: +8675523215133

Email: ruby@shumatt.com Website: www.shumatt.com



conditions testing.

#### (2) Injector Nozzle Inspection

The factory inspection of the injector nozzle is undergone full inspection, random inspection, and batch inspection three inspections. Different brands of test benches are used to test the same injector nozzle for a total of no less than three times for factory inspection, and the fuel injector installation testing environment are progressed in dust-free workshop.

#### (3) Injector Nozzle Installation

When matching the valve cap and valve steam, Shumatt strictly complies with the standard of valve cap and valve stem clearance technical indicators to ensure that each valve assembly meets the factory standards and use standards.

# 1.6. DLLA138P2246 Injector Nozzle's Customized Service

(1) Injector Nozzle's Customized Service: Meet the customized needs of OEM manufacturers for shell lettering (logo, nozzle part number, date and series number), nozzle without lettering, nozzle tube, nozzle box

custofffized etc.	Yes addition against	- CO. C. C.	- ST ST	- CO. L CO. L	6000
	] \tag{\frac{1}{2}\tag{2}}		38.2000 38.2000		
Injector Nozzle S Content Cus	- SECTOR - SECTOR - SECTOR	Injector Nozzle Wi Custom	F 2000 F 2000 F	Injector No Custon	
共轨 Common Rail in	喷油嘴 ijector Nozzla	N. SHERRALL SHERRA	SPANIEL SPANIE	C. SURVEY SURVEY	TI SHEADOLL SHE
<b>国际</b>	DAZHARI	ELL CHEMICAL CHEMICAL	SHERINGELL SHERING	L. SHERNEL SHERRE	SHEDNEL SHE
Injector Nozzle P Custom	0.00	err		C. Salarica	TT SHIPPINT SHIP

#### (2) Injector Nozzle's Customized Service Quantity Requirements:

The purchased of Customized injector nozzle's shell lettering or without lettering are no less than 100 pieces. The purchased of Customized injector nozzle tubes are no less than 2000-3000 pieces.

The purchased of customized injector nozzle boxes are no less than 1000 pieces.

Customized products involve the need of specify logo, the OEM manufacturer needs to provide trademark authorization and the sample of logo image file.

▲ Once the customized injector nozzle is sold, it can't be returned or exchanged if there is no quality

#### 1.7. DLLA138P2246 Injector Nozzle's Packing List

#### (1) Injector Nozzle's Spare Parts List

No.	A 1 1 1 1 1 1 1 1 1 1 1 1 1 1 1 1 1 1 1	SK 3200	all the same	- 11 2 - 11 1 1 1 1 1 1 1 1 1 1 1 1 1 1	37.5	23	3	38,300	31 <sup>(5)</sup>
Image St.		Storight L.	51 <sup>4</sup>		phill phill	Section 2	Common Rail In	<b>、喷油嘴</b> njector Nozzle npa7m. ボラスT ② ARMS Magan	57 57 57
Name	Injector Nozzle As	ssy		Nozzle Tube	-4	100	Injector No	zzle Box	510
Description	Injector Nozzle Part N	umber	Prevei	nt Nozzle Rusting	g and	954	10 PCS/	/Вох	42.

Mob/Whatsapp: +86 13410541523 Tel: +8675523215133

Email: ruby@shumatt.com Website: www.shumatt.com



### Shenzhen Shumatt Technology Co., Ltd

DLLA138P2246 Damaging from Collision

▲ Minors are prohibited to use fuel injector nozzle assembly, nozzle packing box to avoid injury.

▲ Injector nozzle box is recyclable and can be reused。

▲ Injector nozzle barrels is non-degradable material, please dispose of it properly after use.

#### 1.8. DLLA138P2246 Injector Nozzle's Warranty Instructions

#### (1) . Injector Nozzle's Warranty Conditions and Instructions

It is necessary to provide pictures, videos, or test reports detected by the injector nozzle inspection equipment when the injector nozzle is abnormal during use as evidence to feed back to the salesman.

Abnormal conditions are properly explained such as: 1.Smoke, 2. Engine shake, 3. Difficulty starting the engine, 4. Engine noise, 5. oil leakage etc.

#### (2) . Injector Nozzle Warranty Coverage

Within 15 days after customer receives the DLLA138P2246 injector nozzle if there is a performance failure and the product has no appearance damage, customer can choose to replace it or repair it;

months), and it is confirmed that it is product's problems after testing, you can contact our salesmen to replace the same model or a reworked product with the same performance for free;

If the injector house has obvious scratches, it can only be repaired and it will be returned as it is if the product is confirmed to be fault-free.

#### (3) Injector Nozzle Out of Warranty Coverage

The warranty period has expired.

Injector nozzle failure caused by high temperature, high pressure, humidity, rain and snow, saline-alkali land, earthquake, and used in abnormal environment.

Injector nozzle damage caused by man-made reasons (throwing, strong magnetic field magnetization, set fire).

Injector nozzle failure or injector damage caused by non-injector design, technology, manufacturing, quality and other issues.

Injector nozzle failure due to system pressure exceeding system approved pressure.

Injector nozzle failure caused by system voltage exceeding approved voltage.

Injector nozzle failure caused by impurities (water, lead, aluminum powder, iron powder, sulfide) in the system fuel exceeding the standard requirements.

Injector nozzle failure caused by not installing according to the tightening torque specified in the vehicle engine maintenance manual (the tightening torque is too large or too small).

Injector nozzle failure caused by not following the installation angle specified in the injector maintenance manual.

Injector nozzle failure caused by not following the cleaning requirements specified in the injector maintenance maintenance manual.

Injector nozzle failure caused by failure to replace consumable parts as specified in the injector maintenance manual.

#### 1.9. DLLA138P2246 Injector Nozzle's Manufacturer

Injector nozzle's manufacturer: Shenzhen Shumatt Technology Co., Ltd

#### 2. DLLA138P2246 Injector Nozzle's Technical Support

#### 2.1. DLLA138P2246 Injector Nozzle's Installation Precautions

- Clean the injector nozzle in an ultrasonic cleaner for 3-5 minutes before installation, so as to make the stains, dust, rust-proof oil oxides, paraffin base, naphthenic base, intermediate base, salt, lead naphthenate, zinc naphthenate, sodium petroleum sulfonate, barium petroleum sulfonate, calcium petroleum sulfonate, tallow diamine trioleate, rosinamine on the surface of the injector nozzle fall off.
- (2) Use compressed air to clean the cleaning fluid attached to the surface of the injector nozzle after cleaning, and clean it up to the standard of use.

Mob/Whatsapp: +86 13410541523 Tel: +8675523215133

Email: <u>ruby@shumatt.com</u> Website: <u>www.shumatt.com</u>

#### 2.2. DLLA138P2246 Injector Nozzle Inspection.

(1) Check whether there is deformation, cracking, thread damage, quenching, leakage and rust in the guide sleeve, spring, gasket and tight cap of the nozzle. The tight cap of the nozzle must be replaced after being disassembled for more than 5 times, as shown in the following.



- (2) Replace the tight cap of the nozzle and the copper gasket of the injector nozzle
- (3) Check whether the gap between the nozzle needle and the nozzle shell is within the standard range and whether it reaches the standard for use
- All parts should be examined for wear under a microscope at least 20 times larger
- ▲ Nozzle tight cap deformation, cracking, thread damage, quenching, leakage, will lead to black smoke vehicle cap, fuel injector damage.
- Injector opening pressure greater than or less than the specified range may cause injector damage.
- ▲ Failure to replace wearing parts in time during maintenance may lead to fuel injector damage.

#### 2.3. DLLA138P2246 Injector Nozzle Test Measurement

(1) Nozzle opening pressure test

Test whether the opening pressure range of the nozzle is within the range specified in the injector maintenance manual (to be verified), if not within the normal range, adjust the nozzle spring to adjust the gasket

- If the value is greater than normal, reduce the oil nozzle spring adjusting gasket; if the value is less than normal, increase the oil nozzle spring adjusting gasket.
- (2) Stroke Measurement of Nozzle Needle Valve

Use a measuring tool to measure whether the stroke of the nozzle needle valve is within the range (15-45um) specified in the injector maintenance manual. If not, adjust the stroke of the nozzle to adjust the gasket.



If the value is greater than normal, thicken the gasket for oil-nozzle needle valve lift adjustment; if the value is less than normal, reduce the gasket for oil-nozzle needle valve lift adjustment

## 2.4. DLLA138P2246 Injector Nozzle's Installation

(1) Tightening torque of injector nozzle

Mob/Whatsapp: +86 13410541523 Tel: +8675523215133

Email: ruby@shumatt.com

© 2022 Shenzhen Shumatt Technology Co., Ltd

# Shenzhen Shumatt Technology Co., Ltd

The torque lever and tightening moment specified in the injector maintenance manual must be installed when the injector nozzle is installed. (50Nm)



The tightening torque of the nozzle cap must be installed in accordance with the tightening torque specified in the injector maintenance manual

#### 2.5. DLLA138P2246 Injector Nozzle Testing After Maintenance

(1) After installation, it needs to be tested on the test bench.



The correct injector type should be selected for testing

(2) . The test results need to be ensured that the following items are within the standard data range of the test stand.

# LEAK TEST: Test whether sealing test is up to standard or not

In this step, no injector collector should be installed at the nozzle during the test so as to observe whether the nozzle is dripping oil, meanwhile observe that all joints are no oil leaking.

The static oil return of the test should not exceed 8mm2/H, otherwise, you need to check whether the high-pressure sealing ring, valve assembly, and stroke parameters of the injector are within the standard

### VL: Test whether full load oil (main injection, high speed) is up to standard or not

This step needs to be combined with vehicle driving conditions, such as power, fuel consumption and smoke as well as the maintenance of the engine, if there is situation of insufficient power, fuel consumption is high, thick black smoke and irregularly maintenance of the engine, the engine needs to be maintained according to the maintenance handbook at very first time.

Each of injector part needs to be adjusted and checked if there is any damage according to above at situations to ensure the injector is normal. After make sure the injector works normal, you need to reduce. 🕅 the armature stroke if too much oil injection, and increase the armature stroke if too little oil injection.

The error of each injector should be controlled in 6mm3/HH when adjusting.

TL\EM: Test whether the torque point, emission point, exhaust limit, fuel supply reach standard or not

Through this test, it is detected that when the oil injection is too little, the engine's acceleration is slow, vice versa, when the oil injection is too much, the engine's acceleration will produce black smoke and the engine excessive exhaust emissions.

Injector nozzle spring force gasket, armature stroke, lift gasket and solenoid valve spring force determine whether exhaust restriction and injector fuel supply reach standard

#### LL: Test if the idle fuel supply reaches the standard

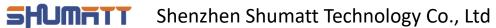
This test detects oil injection is too much will cause engine idle smoke, otherwise if the oil injection too little will cause engine idling easy to stall, or difficult to start.

Mob/Whatsapp: +86 13410541523 Tel: +8675523215133

Email: ruby@shumatt.com

© 2022 Shenzhen Shumatt Technology Co., Ltd

7 / 13



The uneven of oil injection causes the unstable rotation speed of engine, making noise, and increase the engine swing in the acceleration process.

్టాన్లో Each injector error should be controlled within 2mm3/HH when adjusting.

Idle speed fuel supply quantity mainly by adjusting the nozzle spring force gasket.

VE: Test whether the pre-injection meets the standard

This test detects when oil injection is too much will cause cylinder knocking while the engine is working and the exhaust emissions is not up to standard (smoke).

While when oil injection is too little will cause big noise while the engine is working, the engine is difficult to start, the engine weak acceleration, slow response of injector.

Each injector error should be controlled within 0.5mm3/HH when adjusting.

2.6. DLLA138P2246 Injector Nozzle List of Tools Used During Measurement and Installation

Image	shungt if shifted a		shumatt
SKŪ	CRT084	CRT220	CRT079
Description	Torque wrench: 19-110nm 1/2 It is used to control tightening force and angle during	Fuel injector stroke measuring tool: is used to measure buffer stroke of fuel injector,	Micrometer: is used to measure gasket thickness
	installation	armature stroke and remaining air gap	AND THE WASHINGTON TO SEE
Image			APPATT SHIPPITT SHIPPITT SHIP
SKU	The state of the state of	CRT281	
Description	Ultrasonic cleaning machine: is used for cleaning fuel injector and parts	Common rail injector test bench: check the injector working condition	

# 2.7. DLLA138P2246 Injector Nozzle Causes of Damage

- (1) Fuel injector nozzle failure caused by impurities (water, lead, aluminum powder, iron powder, sulfide) in fuel exceeding standard requirements.
- (2) The nozzle is normally worn due to long time working under high temperature
- (3) Nozzle needle wear leads to oil hole blockage, insufficient fuel injection injector cannot work properly.
- ▲ Nozzle needle wear leads to oil hole blockage, insufficient fuel injection injector can't work properly.
- The wear of the nozzle leads to the increase of fuel quantity, resulting in black smoke of the vehicle, and the fuel injector can't work properly when it is serious.
- ▲ If the nozzle needle can't move smoothly stuck may cause serious damage to the injector nozzle
- ▲ The rusting of the nozzle spring leads to spring fracture and black smoke from the vehicle. ♣
- ▲ The opening pressure of the nozzle decreases, and the oil quantity of the injector increases, leading to black smoke of the vehicle, and the injector can't work properly when it is serious.
- Oil-nozzle needle valve lift adjustment gasket wear oil-nozzle needle valve stroke becomes larger, the fuel injector oil quantity becomes larger, resulting in black smoke of vehicles, resulting in the fuel injector can't work properly when serious.

▲The cracking of the nozzle cap is caused by high intensity work under high temperature.

Mob/Whatsapp: +86 13410541523 Tel: +8675523215133

Email: ruby@shumatt.com Website: www.shumatt.com



#### 2.8. DLLA138P2246 Injector Nozzle Technical Support Obtaining Methods

- (1) Injector Nozzle Technical File, visit <a href="http://shumatt.com">http://shumatt.com</a> to get the technical file
- (2) Injector Technical Videos

Facebook: Visit <a href="https://www.facebook.com/hison.li">https://www.facebook.com/hison.li</a> constantly follow can get more information.

**YouTube:** Visit <a href="https://www.youtube.com/channel/UCByvYBx7VjV">https://www.youtube.com/channel/UCByvYBx7VjV</a> mAfxh <a href="https://www.youtube.com/channel/UCByvYBx7VjV">https://www.youtube.com/channel/UCByvYBx7VjV</a> matyred <a href="https://www.youtube.com/channel/UCByvY

**Shumatt:** Visit <a href="http://shumatt.com">http://shumatt.com</a> to get the technical videos.

(3) Injector Nozzle Information Query Software

TruckBook Parts EPC APP, Android/Apple App Store download and install, visit <a href="http://shumatt.com">http://shumatt.com</a> to get the download and installation tutorial

(4) Search The injector nozzle test data through TruckBook Parts EPC APP.

#### 3. DLLA138P2246 Injector Nozzle's Purchase and Delivery.

#### 3.1. DLLA138P2246 Injector Nozzle's Purchase Payment Methods

**Payment Methods:** T/T, PayPal, Alipay, WeChat

Please contact our salesmen for specific payment information

#### 3.2. DLLA138P2246 Injector Nozzle's Main Sales Market.

Injector Nozzle's main sales markets: Asia, Europe, North America, South America, Africa etc.

#### 3.3. DLLA138P2246 Injector Nozzle's Declaration Requirements

Shumatt can assist customers to provide the following documents for import customs clearance: contract, invoice, packing list, bill of lading, insurance policy, certificate of origin, etc.

#### 3.4. DLLA138P2246 Injector Nozzle's Shipping Ways

**Destination in China areas:** SF Express, Debon Express, the corresponding logistics company can be provided according to customer requirements in special cases.

**Destinations out of China's areas:** DHL, UPS, FedEx, TNT air, ocean or other shipping methods required by customers.

#### 3.5. DLLA138P2246 Injector Nozzle's Lead Time

**Lead time:** Send out within 3-7 working days after receiving payment (Except for special products and special cases).

#### 3.6. DLLA138P2246 Injector Nozzle's Logistics Time for Destination Out of China's Areas

#### DHL Logistics Time:

Country or Region of Departure	Hong Kong, China	Other Countries or Regions of Asia	Australia and New Zealand	Europe	America	Other Countries
China's Mainland	7 Days	7 Days	8 Days	8 Days	8-12 Days	7-10 Days

#### UPS Logistics Time: Country or Region of Departure: China's Mainland

Country of Destination	Estimated Arrival Time	Country of Destination	Estimated Arrival Time	Country of Destination	Estimated Arrival Time
Japan	3 Days	UK	5-7 Days	Egypt	5-7 Days
Turkey	5-7 Days	Singapore	3 Days	Switzerland	5-7 Days
Bahrain	5-7 Days	Latvia	7-10 Days	New Zealand	7-10 Days
Sri Lanka	5-7 Days	Thailand	3 Days	Austria	5-7 Days

Email: ruby@shumatt.com Website: www.shumatt.com

## SHUMATT

### Shenzhen Shumatt Technology Co., Ltd

Romania	5-7 Days	Vietnam	3-5 Days	Estonia	5-7 Days
Malaysia	3-5 Days	Israel	5-7 Days	Mexico	7-10 Days
France	5-7 Days	America	5-7 Days	United Arab Emirates	5-7 Days
Italy	5-7 Days	Netherlands	5-7 Days	Bengal	7-10 Days
Lebanon	5-7 Days	Philippine	3-5 Days	Greece S	7-10 Days
South Korea	3 Days	Spain	5-7 Days	Myanmar	5-7 Days
Canada	5-7 Days	Germany	5-7 Days	Saudi Arabia	7-10 Days
Portugal	5-7 Days	Australia	5-7 Days	South Africa	7-10 Days
Denmark	5-7 Days	Belgium	5-7 Days	Ukraine	7-10 Days
India	7-10 Days	Qatar	7-10 Days	Poland	5-7 Days
Indonesia	3-5 Days	Morocco	7-10 Days	Pakistan	7-10 Days
Kuwait	7-10 Days	31. 31. 3	G	24. 24. 24.	84. 8s

The logistics time is for reference only, subjects are according to the actual arrival.

#### 3.7. DLLA138P2246 Injector Nozzle's Packing

**Domestic express packaging:** Usually wrapped in waterproof scotch tape, such as picture No.2.

**International express packaging:** Wrapped with waterproof yellow tape After wrapping the black protective film, such as picture No. 3.

**Pallet Shipping:** Use fumigation free and recycling trays that meet export requirements, and use white wrapping protective film to wrap and bind with cable ties for the outside, such as picture No. 4, Also, the products can be packaged according to customers' requirements.


The packing tray is made of plastic and can be recycled.

A Transparent tape, yellow tape, black wrapping protective film, white wrapping protective film are non-degradable materials, please dispose of them properly.

Minors are prohibited from using transparent tape, yellow tape, black wrapping protective film, and white wrapping protective film to avoid personal injury.



Domestic express packaging:
Wrapped by Transparent tape



International express packaging:
Wrapped with yellow tape after wrapping black protective film

Mob/Whatsapp: +86 13410541523 Tel: +8675523215133
Email: ruby@shumatt.com Website: www.shumatt.com

© 2022 Shenzhen Shumatt Technology Co., Ltd

10 / 13

 $S_{ij}^{(j)}$ 

SIND.

SHAN

SHAN

\$1<sup>0,50</sup>



Pic No.4

**Pallet Shipping:** Use pallet that meet export requirements, and use white wrapping protective film to wrap and bind with cable ties

#### 4. DLLA138P2246 Injector Nozzle's Storage Standard

#### (1) Choose a suitable storage place

The warehouse and cargo yard where the injector nozzles are stored should be kept clean and dry, and away from the factory buildings that generate harmful gases and dust; do not mix with acid, alkali, salt and other substances; the storage place should have a good drainage system; the cargo yard should be flattened with gravel or furnace ash etc. to enhance the water permeability of the surface layer to keep the reservoir area dry.

#### (2) Strict requirements of warehousing

Strict inspections should be carried out when the injector nozzles are put into storage, the surface cleaning work should be done well to remove water traces, oil stains, ash and other dirt, remove the rust and do anti-rust treatment in time. Packaged nozzles must be protected from damage.

#### (3) Keep the warehouse dry and preventing moisture

The relative humidity is usually below 70% for the injector nozzles placed in the room, and the corrosion of the injector nozzles is significantly reduced.

Injector nozzles must be stored in the warehouse, and they are forbidden to store in the same warehouse with commodities with high water content.

#### (4) Stack Properly

After the injector nozzle is exposed to rain, the corrosion rate will increase significantly. The purpose of sealing is to isolate the injector from rainwater and humid air, so the warehouse window should be checked in time to avoid rainwater entering the warehouse

If the injector nozzle package is damaged, it should be repaired or replaced; when the package is damp, the packaging material should be dried; if the original anti-corrosion and oil applied at the factory is found to be damaged or dried up, it should be cleaned and re-applied oil in time.

lacklacklack It is forbidden to leave the injector nozzle exposed in the air for a long time.

A It is forbidden to store acid, alkali, salt and other substances together with the injector nozzle.

The unpacked diesel injector nozzle must be rust-proof during secondary storage.

Mob/Whatsapp: +86 13410541523 Tel: +8675523215133
Email: ruby@shumatt.com Website: www.shumatt.com

#### 5. Company Information



#### 5.1. Company Introduction

Chinese Name: 深圳市舒马特科技有限公司

English Name: Shenzhen Shumatt Technology Co., Ltd

**Mob Phone/WeChat:** +86-13410541523

HK Telephone: +852-67653519
Telephone: +86-755-23215133
Email: ruby@shumatt.com
Website: www.shumatt.net

Shenzhen Office: 11-12, Floor 14, Building 13, Qinchengda Building, Exit A, Honglang North Subway Station,

Bao'an District, Shenzhen, China's Mainland

Shenzhen Office: Room 428-430, Building B, Huafeng Zhigu Technology Industrial Park, Exit B, Fuyong Metro

Station, Bao'an District, Shenzhen, China's Mainland

Hong Kong Office: Jianfa Street Industrial Zone, Tuen Mun, New Territories, Hong Kong, China

**After-sales Service Address:** Please contact our salesmen to obtain and provide the corresponding product maintenance reasons (Reference: 1.8. DLLA138P2246 Injector Warranty Instructions)

#### 5.2. Sales-men's Contact Information

No.	Name	WeChat/ WhatsApp	Email	Facebook	YouTube
1	Ruby	+86-13410541523	ruby@shumatt.com	Hison Li	Hison Li
2	lvy	+86-18025309821	sales@shumatt.com	Ivy Shumatt	Shumatt IVY
3	Rebecca	+86-18025349821	sales01@shumatt.com	Rebecca SHUMATT	SHUMATT Rebecca
4 00	Janny	+86-18028749821	sales02@shumatt.com	Janny shumatt	Janny Shumatt
5	Sam	+86-13316859821	Sales8@shumatt.com	Shumatt Sam	Sam Shumatt
6	Natalie	+86- 18938945856	sales15@shumatt.com	Shumatt Natalie	Lin Natalie
7	Ada	+86-1342286353	sales5@shumatt.com	Shumatt Ada	Ada Shumatt
8	Hison Li	+86-18318811871	web@shumatt.com	Hison Li	Hison Li
9	Mecca	+86-18938948618	sales11@shumatt.com	Shumatt Mecca	Shumatt Mecca
10	Eric	+86 18319033618	sales3@shumatt.com		
<b>11</b> 00000	Wayne (Joaquín en español )	+86-13316959821	wayne@shumatt.com	shumattwayne	Wayne Shumatt
12	Sylvia	+86 18312499884	sales6@shumatt.com		


Mob/Whatsapp: +86 13410541523 Tel: +8675523215133

Email: <u>ruby@shumatt.com</u> Website: <u>www.shumatt.com</u>

### Shenzhen Shumatt Technology Co., Ltd

#### 6. Copyright Statement

The copyright of any contents in "DLLA138P2246 Injector Nozzle Technical Fail" (including but not limited to parameters, data, text, charts, images, sounds or videos, etc.) provided in belong to Shenzhen Shumatt Technology Co., Ltd. Without the prior written permission of Shenzhen Shumatt Technology Co., Ltd., you are not allowed to modify any contents in "DLLA138P2246 Injector Nozzle Technical Fail" in any way. At the same time, any conditions to spread, re-post or display the contents in "DLLA138P2246 Injector Nozzle Technical Fail" should indicate that the cited article is from Shenzhen Shumatt Technology Co., Ltd., Any actions failure to follow above conditions to use "DLLA138P2246 Injector Nozzle Technical Fail" will violate the "Copyright Law of the People's Republic of China" and other laws and regulations that relevant international conventions.



Mob/Whatsapp: +86 13410541523 Tel: +8675523215133

Email: <a href="mailto:ruby@shumatt.com">ruby@shumatt.com</a>
© 2022 Shenzhen Shumatt Technology Co., Ltd